
Kazakhstan Business Activity Index February 2021



.....



CONTENT

Sample information

Consolidated BAI by economy

Business Activity Index by sector

Business Activity index by Kazakhstan regions

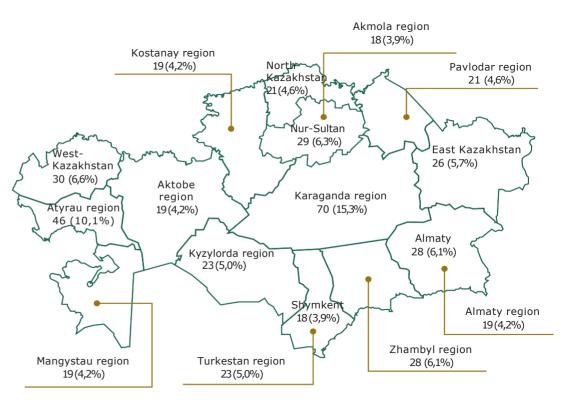
PMI by country

Business Climate Index



01 SAMPLE INFORMATION

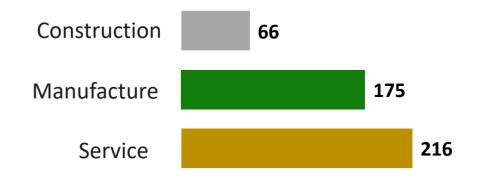
Number of respondents in February 2021 - 457 enterprises



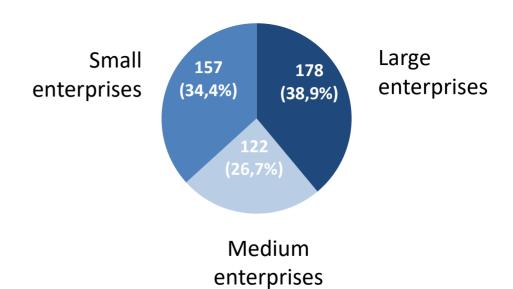
- The business activity index is a composite indicator that includes the aggregate of enterprises' answers to questions regarding the actual changes in the economic indicators of enterprises and the expectations regarding their changes in the future.
- The National Bank of Kazakhstan conducts a survey of enterprises participating in the monitoring of the real sector on a monthly basis



ENTERPRISES-RESPONDENTS BY INDUSTRY



ENTERPRISES-RESPONDENTS BY SIZE





02

CONSOLIDATED BUSINESS ACTIVITY INDEX BY ECONOMY


CONSOLIDATED BUSINESS ACTIVITY INDEX BY ECONOMY



According to the results of a monthly survey of 457 enterprises in the real sector, in February 2021 the business activity index increased by 0,6 points, and amounted to 49,0 (in January – 48,4).

In the service sector the index formed at 49,2, in manufacture – 49,0, in construction – 47,4 (in January – 47,4, 49,4 and 51,1, respectively).

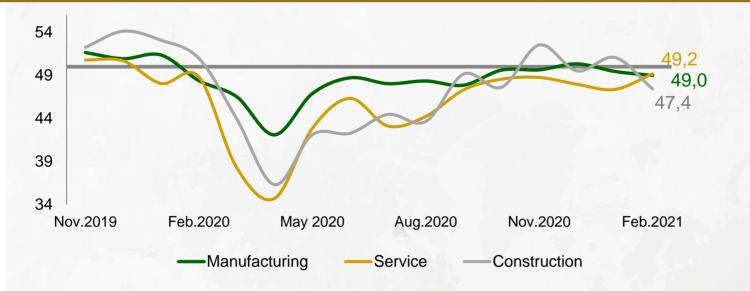
** A value of the indicator above level 50 means a positive change, below level 50 - a negative The further (higher or lower) the index value is from the 50 level, the higher the rate of change (increase or decrease) of the indicator.





O3 BUSINESS ACTIVITY INDEX BY SECTOR

BUSINESS ACTIVITY INDEX BY SECTOR



** A value of the indicator above the 50 level means a positive change, below the 50 level - a negative one. The further (higher or lower) the value of the index from the level 50, the higher the rate of change (increase or decrease) of the indicator.

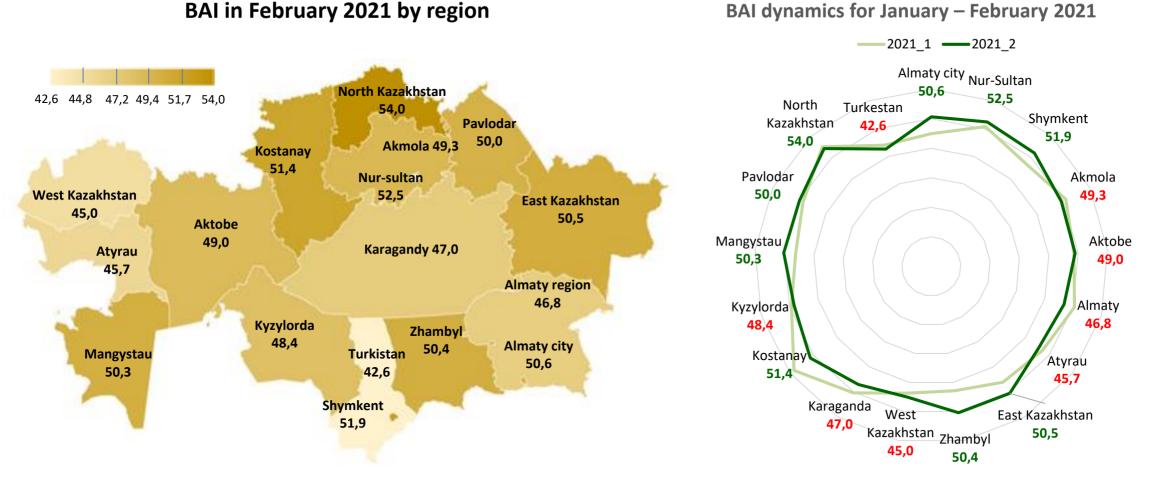
Business activity index among all the surveyed sectors is below the threshold level (in the area of decline). The lowest value was observed in construction, where the index fell to 47,4 due to a decrease in the volume of new orders and employment rate.

In the service sector, there is a relative improvement in the situation with business activity. Indicator reached maximum since January 2020, and amounted to 49,2. The increase was observed in all the components.

In the manufacturing industry, the index fell by 0,4 points and formed at 49,0.



BUSINESS ACTIVITY INDEX BY REGIONS



In the context of the regions of Kazakhstan, an improvement in the business activity of enterprises was observed in 9 regions: North Kazakhstan region (54,0), Nur-Sultan city (52,5), Shymkent city (51,9), Kostanay region (51,4), Almaty city (50,6), East Kazakhstan region (50,5), Zhambyl region (50,4), Mangystau region (50,3) and Pavlodar region (50,0).

The deterioration was observed in 8 regions: Turkestan (42,6), West Kazakhstan (45,0), Atyrau (45,7), Almaty (46,8), Karagandy (47,0), Kyzylorda (48,4), Aktobe 49,0), and Akmola (49,3) regions.



05

PMI BY COUNTRY

PMI BY COUNTRY



Data as for 01.03.2021

Source: G20 Industrial PMI

https://tradingeconomics.com/forecast/manufacturing-PMI?continent=g20, Kazakhstan - BAI by economy

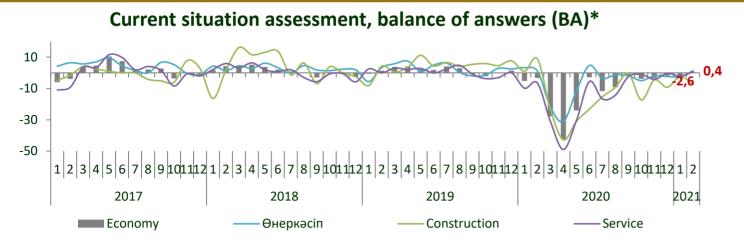
7



06

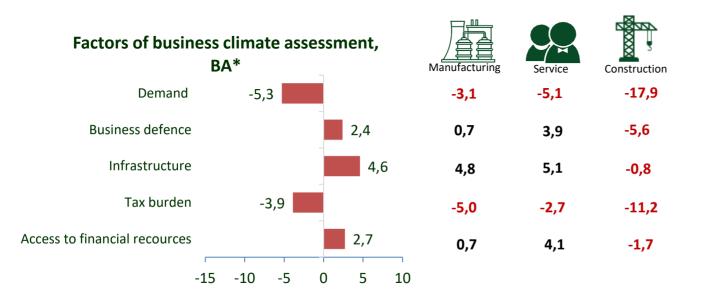
BUSINESS CLIMATE INDEX (BCI)

BUSINESS CLIMATE INDEX (BCI) Current situation assessment



*Balance of answers (BA) is difference between positive and negative answers. Enterprises asked to assess the current business situation choosing one of the given answers «favorable», «unfavorable» and «neutral». Answers are weighted by respondents' size.

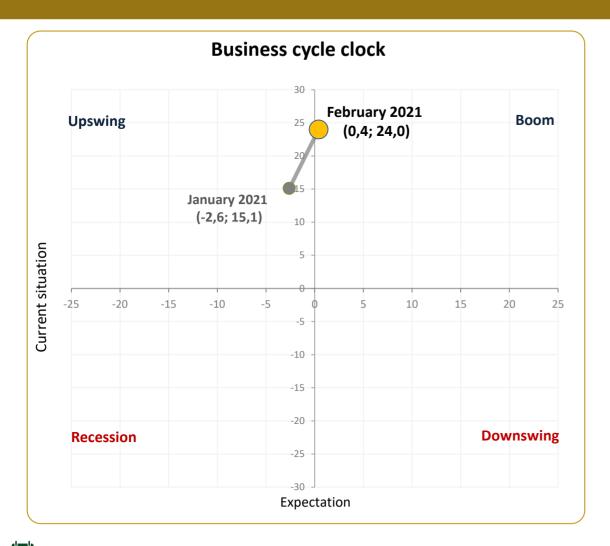
If index is above 0 improvement, if below 0 – worsening.



In February 2021, according to respondents, the current business improved conditions sliahtlv. The indicator increased from -2,6 to 0,4, and moved to the positive area first time since the beginning of 2020. There was an improvement in the manufacturing and services, but. decrease in the construction.

Enterprises of all sectors reported a decline in demand. The balance of answers* in the economy was **-5,3** (in January **(-)8,0**). Also, the assessment of the current situation was negatively affected by the tax burden **(-3,9)**. The respondents positively assessed the infrastructure, access to finance/loans and business defense **(4,6, 2,7** and **2,4**, respectively), however, enterprises in construction believe that these factors have slightly worsened.

BUSINESS CLIMATE INDEX (BCI) Business cycle clock






In February 2021, according to the respondents the current business environment estimation was at **0,4**. Expectations for the next **6 months** were significantly higher (**24,0**). Optimistic expectations with a neutral assessment (0,4) of the current situation corresponds to the area between **upswing** and **boom** of the business cycle clock. That is, according to the results obtained, we can conclude that the economy in February 2021 has almost recovered from recession caused by the consequences of coronavirus infection.

The business climate index, which is an average assessment of current and future business conditions, improved, and amounted to 11,9 (in January – 6,0). In construction, the indicator is significantly lower (7,2), while in the service sector, the indicator turned out to be higher than in the economy (13,2). The BCI in the manufacture was 10,0.

BCI is geometrical mean of current situation assessment and expectation Business Climate Index (BCI) Business Climate Index (BCI) Current situation (SIT) Expectation (EXP) BCI = $\sqrt{(BA(SIT) + 200) * (BA(EXP) + 200) - 200}$ where, BA - balance of answers SIT - current economic condition EXP - expected economic condition EXP - expected economic condition 9



METHODOLOGICAL COMMENT

- ✓ The information was prepared based on the results of monthly surveys of enterprises participating in the monitoring of the real sector.
- ✓ To calculate the Business Activity Index, the diffusion index (DI) is used, which is calculated as the sum of positive responses and half of the responses unchanged. This index is a generalized indicator characterizing the dynamics of changes in the indicator.
- ✓ The data on the diagram are presented with the elimination of the seasonality factor.
- ✓ Changes are possible in the previous months dynamics due to seasonal clearing and GDP adjustment.
- ✓ The Business Climate Index and Business Cycle Clock are constructed using the methodology of Ifo institute, Germany.

Monetary Policy Department NATIONAL BANK OF KAZAKHSTAN